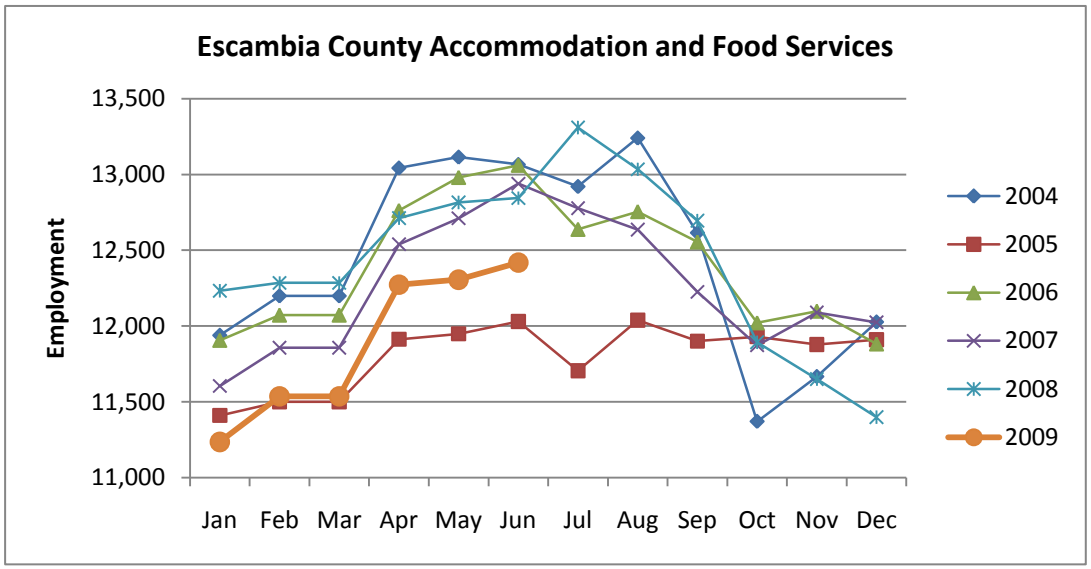
Escambia County Accommodation and Food Services
Employment
13,500
13,000
12,500
12,000
11,500
11,000
Jan
Feb
Mar
Apr
May
Jun
Jul
Aug
Sep
Oct
Nov
Dec
2004
2005
2006
2007
2008
2009

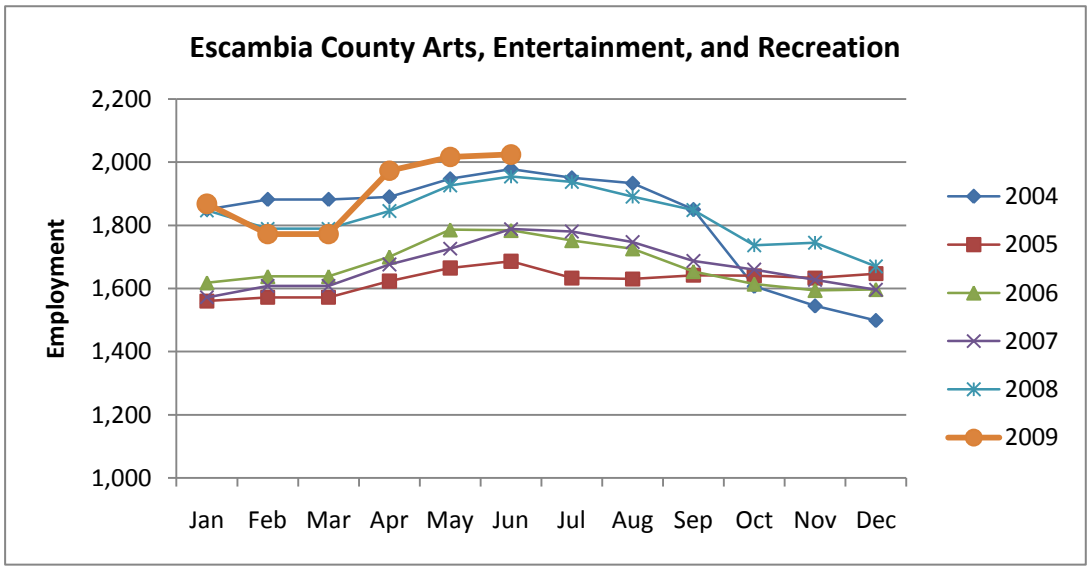
Escambia County Arts, Entertainment, and Recreation
Employment
2,200
2,000
1,800
1,600
1,400
1,200
1,000
Jan
Feb
Mar
Apr
May
Jun
Jul
Aug
Sep
Oct
Nov
Dec
2004
2005
2006
2007
2008
2009

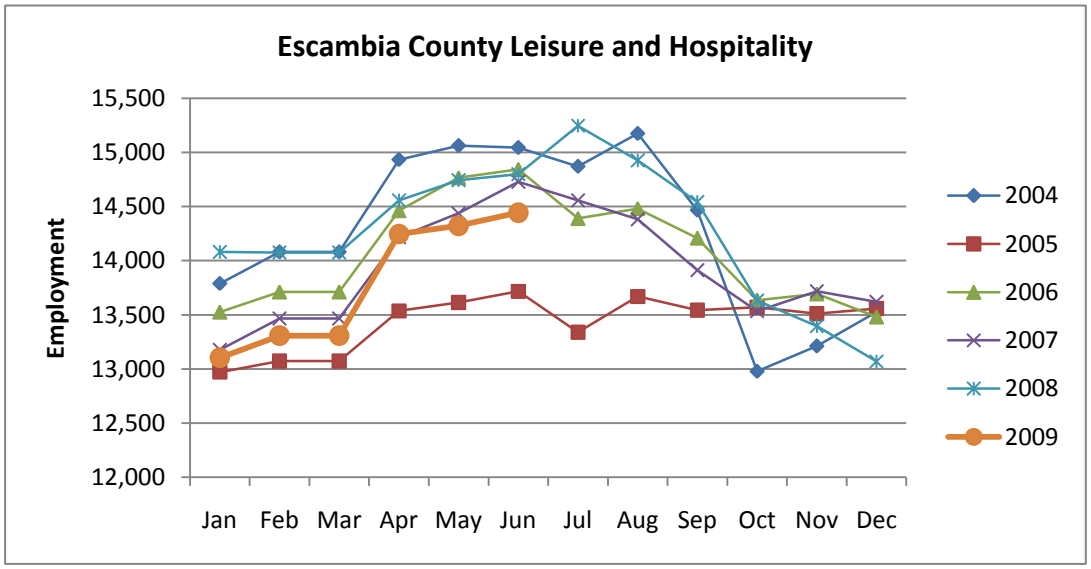
Escambia County Leisure and Hospitality
Employment
15,500
15,000
14,500
14,000
13,500
13,000
12,500
12,000
Jan
Feb
Mar
Apr
May
Jun
Jul
Aug
Sep
Oct
Nov
Dec
2004
2005
2006
2007
2008
2009